

Multiple myeloma

(Including plasma cell neoplasms; ICD10 codes: C90)

Average number of cases per year in 2018-2022

Average number of deaths per year in 2018-2022

Average number of deaths per year in 2018-2022

Average number of various at end of 2022 (25-year prevalence)


173

86

990

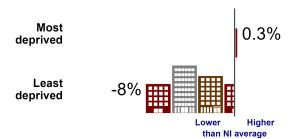






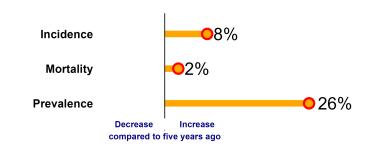
Incidence and deprivation

(Diagnosed 2018-2022)



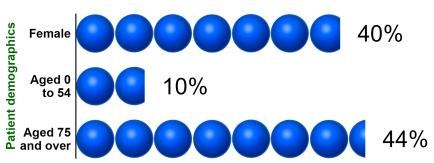
Trends in multiple myeloma





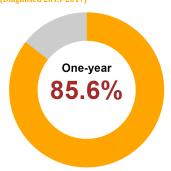
Key characteristics

(Diagnosed 2018-2022)



Survival

(Diagnosed 2013-2017)





Survival characteristics

(Five-year survival, Diagnosed 2013-2017)

